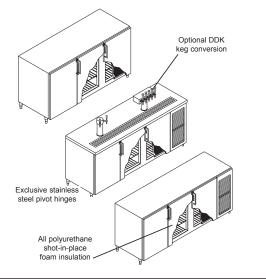
VL SERIES





STANDARD FEATURES

ALL WELDED CONSTRUCTION

ValuePro

Underbar Refrigerator

R-Remote

S- Self-Contained

- **TOP** 20 gauge galvanized sub-top.
- EXTERIOR FRONT & INTERIOR 20 gauge stainless steel. Ends, back and bottom are 20 gauge galvanized.
- DOOR PANS Molded plastic with magnetic gasket.
- DOOR HARDWARE Exclusive heavy-duty 12 gauge stainless steel pivot hinges with attractive chrome door pull and locks.
- **INSULATION** 2" thick polyurethane shot-in-place foam (NO CFC's)
- BREAKER STRIP Exclusive Foam-Locked breaker strip permanently installed without mechanical fasteners.
- **SHELVING** 3 adjustable, vinyl coated wire shelves per door section.
- SELF-CONTAINED REFRIGERATION R-404A fully balanced

hermetic condensing unit is provided with evaporator coil, TX valve, thermostat, gravity defrost system and condensate evaporator.

REMOTE MODELS - include all of the above with the exception of condensing unit and condensate evaporator pan. Expansion valve shipped loose. Unless pre-piped option is added.

Model Number Guide

Use this guide to create the model specific to your needs.

1,2,3,4-

of doors

VL - BB

Options

Door Options FL- Field laminate

L- Factory lamin.

SD- Stainless Steel

MODELS BB

37" High Backbar Refrigerators & Dry Cabinets

PROJECT

ITEM NO. _____

QTY.

MODEL NO.

OMNI EXCLUSIVE SANITATION APPROVED FOR OPEN FOOD **CONTAINERS - 1/2" RADIUS INTERIOR CORNERS**

			REM	IOTE	SELF-CONTAINED		DRY STORAGE	
	LINE	DOOR	MODEL	LENGTH	MODEL	LENGTH	MODEL	LENGTH
	VL	1	BBR-1	24"	URS-1	39"	DS-1	29"
	VL	2	BBR-2	48"	URS-2	60"	DS-2	48"
	VL	3	BBR-3	72"	URS-3	84"	DS-3	72"
	VL	4	BBR-4	96"	URS-4	108"	DS-4	96"

Please specify door style when ordering by adding door style code to end of model number example: BBS-4SD

FL- prepared for field laminated L- factory laminated SD- stainless steel GL- glass PC- powder coat enamel painted

OPTIONS

- STP ------ finished 18 gauge s/s top
- □ 6LG ------6" x 1-5/8" stainless steel legs with adjustable bullet feet
- CST ----- casters
- TK ------ stainless steel toe kick plate
- SSS ------ stainless steel wire shelves
- □ AS ------ all stainless steel construction
- **F** ----- freezer
- DDK------ direct draw beer keg conversion kit (includes: floor racks, door sills, drip tray in top, and tower)
- RCND ----- remote condensing unit
- **EVP** ------ condensate evaporator (remote only)
- DT ----- dual temp
- □ M------ customized
- PP ------ Pre-piped & pre-wired. Refrigeration,

plumbing and electrical will be stubbed out at required location by specifying one of the following: LE-left end, RE-right end, BL-back left, BR-back right.



GL- Glass

PC- Powder coat

VL SERIES

22" 18"

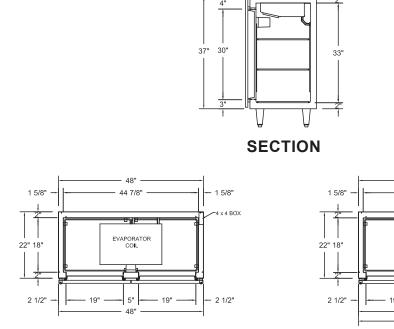
2

2"

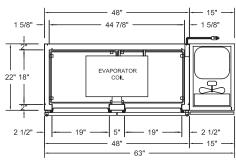


BB MODELS

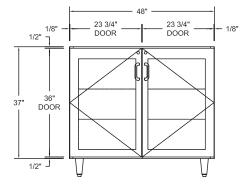
37" High Backbar Refrigerators & Dry Cabinets



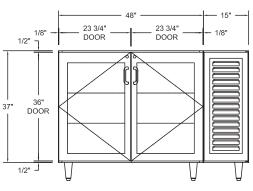








ELEVATION



ELEVATION

		DOOR O.A. CABINET DIMENSIONS			COMPRS.	ELECTRICAL				
	MODEL	SECTIONS	LENGTH	DEPTH	HEIGHT	HP.	AMPS	VOLTAGE	PHASE	BTUs
DRY SELF-CONT REMOTE	BBR-1	1	24"	24"	37"		1.8	115v	SINGLE	1000*
	BBR-2	2	48"	24"	37"		2.6	115v	SINGLE	1300*
	BBR-3	3	72"	24"	37"		2.6	115v	SINGLE	1700*
	BBR-4	4	96"	24"	37"		3.4	115v	SINGLE	2300*
	BBS-1	1	39"	24"	37"	1/3	9.4	115v	SINGLE	
	BBS-2	2	63"	24"	37"	1/3	9.4	115v	SINGLE	
	BBS-3	3	87"	24"	37"	1/3	10.4	115v	SINGLE	
	BBS-4	4	111"	24"	37"	1/3	10.4	115v	SINGLE	
	DS-1	1	24"	24"	37"					
	DS-2	2	48"	24"	37"					