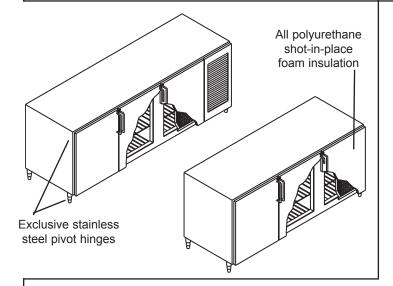
VL SERIES



BBL MODELS

32" High Backbar Refrigerators & Dry Cabinets



PROJECT ______ ITEM NO. _____ QTY. ____ MODEL NO. _____

OMNI EXCLUSIVE

SANITATION APPROVED FOR OPEN FOOD CONTAINERS - 1/2" RADIUS INTERIOR CORNERS

			REMO	OTE	SELF-CONTAINED		DRY STORAGE	
	LINE	DOOR	MODEL	LENGTH	MODEL	LENGTH	MODEL	LENGTH
	٧L	1	BBLR-1	24"	BBLS-1	39"	DSL-1	24"
	VL	2	BBLR-3	48"	BBLS-2	63"	DSL-2	48"
	VL	3	BBLR-4	72"	BBLS-3	87"	DSL-3	72"
	VL	4	BBR-4	96"	BBLS-4	111"	DSL-4	96"

Please specify door style when ordering by adding door style code to end of model number example: BBLS-4SD

FL- prepared for field laminated

SD- stainless steel

GL- glass

PC- powder coat enamel painted

STANDARD FEATURES

- ALL WELDED CONSTRUCTION
- TOP 20 gauge galvanized sub-top.
- EXTERIOR FRONT & INTERIOR 20 gauge stainless steel. Ends, back and bottom are 18 gauge galvanized.
- DOOR PAN Molded platic with magnetic gasket.
- DOOR HARDWARE Exclusive heavy-duty 12 gauge stainless steel pivot hinges with attractive chrome door pull and locks.
- INSULATION 2" thick polyurethane shot-in-place foam (NO CFC's)
- BREAKER STRIP Exclusive Foam-Locked breaker strip permanently installed without mechanical fasteners.
- SHELVING Each door section includes two adjustable, vinyl coated wire shelves.
- SELF-CONTAINED REFRIGERATION R-404A fully balanced hermetic condensing unit is provided with evaporator coil, TX valve, thermostat, gravity defrost system and condensate evaporator.
- **REMOTE MODELS** include all of the above with the exception of condensing unit and condensate evaporator pan. Expansion valve shipped loose, unless pre-piped option is added.

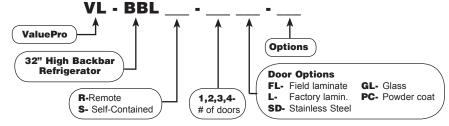
Model Number Guide

Use this guide to create the model specific to your needs.

OPTIONS

- ☐ STP ----- finished 18 gauge s/s top
- ☐ **6LG** ------6" x 1-5/8" stainless steel legs with adjustable bullet feet
- ☐ CST ----- casters
- ☐ **TK** -----stainless steel toe kick plate
- ☐ **SSS** ----- stainless steel wire shelves
- ☐ AS----- all stainless steel construction
- ☐ **F** ----- freezer
- ☐ **RCND** ----- remote condensing unit
- ☐ **EVP** ----- condensate evaporator (remote only)
- □ **DT** ----- dual temp
- ☐ M-----customized
- □ **PP**------Pre-piped & pre-wired. Refrigeration,

plumbing and electrical will be stubbed out at required location by specifying one of the following: LE-left end, RE-right end, BL-back left, BR-back right.







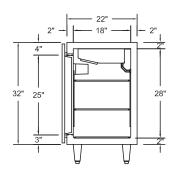


VL SERIES

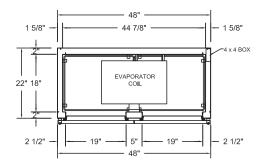


BBL MODELS

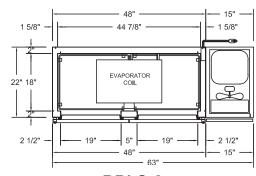
32" High Backbar Refrigerators & Dry Cabinets



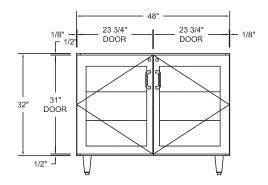
SECTION



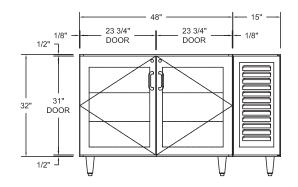
BBLR-2







ELEVATION



ELEVATION

		DOOR	O.A. CABINET DIMENSIONS			COMPRS.	ELECTRICAL			
	MODEL	SECTIONS	LENGTH	DEPTH	HEIGHT	HP.	AMPS	VOLTAGE	PHASE	BTUs
Ē	BBLR-1	1	24"	24"	32"		1.8	115v	SINGLE	1000
<u> </u> <u> </u> <u> </u>	BBLR-2	2	48"	24"	32"		2.6	115v	SINGLE	1300
REM	BBLR-3	3	72"	24"	32"		2.6	115v	SINGLE	1700
IE 1	BBLR-4	4	96"	24"	32"		3.4	115v	SINGLE	2300
Ē.	BBLS-1	1	39"	24"	32"	1/3	9.4	115v	SINGLE	
00	BBLS-2	2	63"	24"	32"	1/3	9.4	115v	SINGLE	
[골]	BBLS-3	3	87"	24"	32"	1/3	10.4	115v	SINGLE	
SE	BBLS-4	4	111"	24"	32"	1/3	10.4	115v	SINGLE	
DRY	DSL-1	1	24"	24"	32"					
늄	DSL-2	2	48"	24"	32"		_			