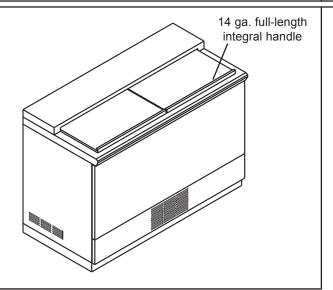
VL SERIES



MODELS

Flat Top Glass Frosters



PROJECT	
ITEM NO	
QTY	
MODEL NO.	

LINE	LENGTH	DOORS	SELF-CONTAINED MODEL	REMOTE MODEL
VL	24"	1	FTFS-24	FTFR-24
VL	36"	1	FTFS-36	FTFR-36
VL	48"	2	FTFS-48	FTFR-48

STANDARD FEATURES

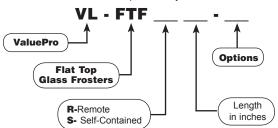
- ALL STAINLESS STEEL CONSTRUCTION
- ALL WELDED CONSTRUCTION
- TOP 18 gauge #304 series 18-8 stainless steel.
- EXTERIOR exterior front, sides, back and bottom are 20 gauge stainless steel.
- INTERIOR liner is 20 gauge #304 stainless steel with 3/8 inch radius corner. Sanitation approved for open food containers.
- DECORATIVE POLISHED BULLNOSE 18 gauge #304 s/s.
- MEGABILT SLIDING LIDS all 14 gauge welded #304 18-8 stainless steel with polyurethane shot-in-place foam insulation. Lids easily slide open and closed with exclusive, centered, 14 gauge s/s integral pull with lifetime warranty. Locks provided.
- BASE PLINTH 2-1/2" high 18 gauge #304 18-8 stainless steel base.
- INSULATION 2" thick polyurethane shot-in-place foam (NO CFC's)
- BREAKER STRIP Exclusive Foam-Locked breaker strip permanently installed without mechanical fasteners. Heater strip surrounds lid opening.
- SELF-CONTAINED REFRIGERATION R-134A fully-balanced hermetic condensing unit is provided with evaporator coils with capillary tube, thermostat, condensate evaporator fan, frost free; auto defrost system automatically defrosts every four hours.
- REMOTE MODELS include all of the above with the exception of condensing unit and condensate evaporator pan. Refrigeration, plumbing and electrical will be stubbed out at required location by specifying one of the following: LE-left end, RE-right end, BL-back left, BR-back right. Please specify regrigerant type.

OPTIONS

- □ **CST** ----- casters
- ☐ **6LG** ------6" x 1-5/8" stainless steel legs with adjustable bullet feet
- ☐ **BRS-(XX)-** Speed rail (XX=length in inches)
- ☐ M-----customized

Model Number Guide

Use this guide to create the model specific to your needs.







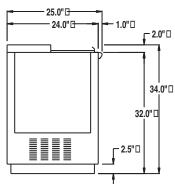


VL SERIES




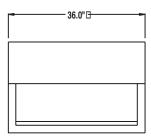
MODELS

Flat Top Glass Frosters

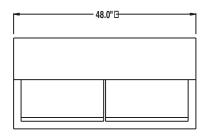


SECTION





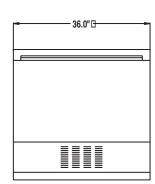
FTFS-36

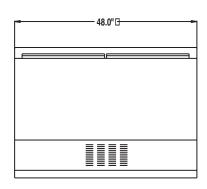


FTFS-48

FTFS-24

24.0" 🖯





ELEVATION

ELEVATION

ELEVATION

		O.A. DIMENSIONS			GLASS	CMPRSR.		ELECTRICAL	L	
Ī	MODEL	LENGTH	DEPTH	HEIGHT	CAP.	HP.	AMPS	VOLTAGE	PHASE	BTUs
STD.	FTFS-24	24"	25"	34-1/2"	80	1/3	7.8	115	SINGLE	
	FTFS-36	36"	25"	34-1/2"	153	1/3	7.8	115	SINGLE	
	FTFS-48	48"	25"	34-1/2"	185	1/3	7.8	115	SINGLE	
REMOTE	FTFR-24	24"	25"	34-1/2"	120	_	4.4	115	SINGLE	_
	FTFR-36	36"	25"	34-1/2"	225	_	4.4	115	SINGLE	_
	FTFR-48	48"	25"	34-1/2"	250	_	4.4	115	SINGLE	