

# UR MODELS

### Underbar Refrigerators

20" high body x 22" depth

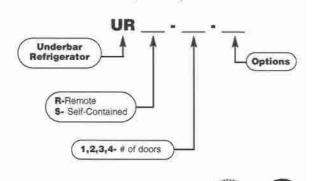
		REM	NOTE	SELF-CONTAINED			
1	DOORS	MODEL	LENGTH	MODEL	LENGTH		
ן	1	UR-1	25-1/2"	US-1	37-1/2"		
	2	UR-2	48"	US-2	60"		
	3	UR-3	72"	US-3	84"		
ו	4	UR-4	96"	US-4	108"		

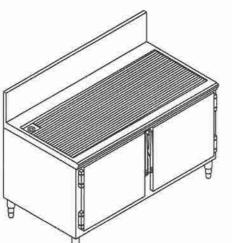
#### OPTIONS

- - PP ------Pre-piped & pre-wired. Refrigeration, plumbing and electrical will be stubbed out at required location by specifying one of the following: LE-left end, RE-right end, BL-back left, BR-back right.
  - L -----lights pre-wired

### Model Number Guide

Use this guide to create the model specific to your needs.





#### STANDARD FEATURES

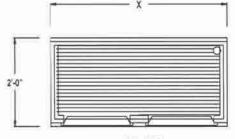
- ALL WELDED CONSTRUCTION
- TOP 18 gauge galvanized sub-top.
- EXTERIOR FRONT & SIDES & INTERIOR 20 gauge #304 s/s stainless steel. Back and bottom are 18 gauge galvanized.
- DOORS 18 gauge front and 20 gauge back #304 18-8 stainless steel with polyurethane shot-in-place foam insulation. Nonmagnetic, high compression, long life vinyl gasket. Kason edge mount self-closing hinges and locking door latch.
- DOOR PAN 20 gauge #304 18-8 stainless steel.
- INSULATION 2" thick polyurethane shot-in-place foam (NO CFC's)
- BREAKER STRIP Exclusive Foam-Locked breaker strip permanently installed without mechanical fasteners.
- SHELVING Two adjustable, vinyl coated wire racks per door section.
- SELF-CONTAINED REFRIGERATION fully balanced hermetic condensing unit is provided with evaporator coil, TX valve, thermostat, gravity defrost system and condensate evaporator.
- REMOTE MODELS include all of the above with the exception of condensing unit and condensate evaporator pan. Expansion valve shipped loose. No pre-wiring.
- LEGS 6" x 1-5/8" stainless steel legs with adjustable bullet feet.
- INTERIOR LIGHTS- Bulb type option L

Omni • 9300 Hall Rd. • Downey, CA 90241 • (562) 861-6430 • FAX (562) 622-5680

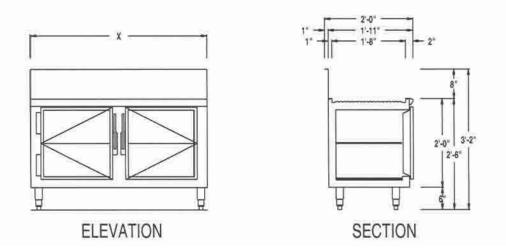


# UR MODELS

## Underbar Refrigerators



PLAN



			O.A. CABINET DIMENSIONS		COMPRS.	ELECTRICAL		]	SHIP			
MODE	EL.	DOORS	LENGTH	DEPTH	HEIGHT	HP.	AMPS	VOLTAGE	PHASE	BTUs	WEIGHT	CUBE
URR-	1	1	25-1/2"	22'	20"	-	1.3	115v	SINGLE	1000	155	24
URR-	2	2	48*	22"	20"		1.7	115v	SINGLE	1200	235	38
URR-	-3	3	72*	22"	20*		1.9	115v	SINGLE	1300	355	51
URR-	4	4	96*	22"	20*	—	2.5	115v	SINGLE	2000	460	65
URS-	1	1	37-1/2*	22*	20"	1/4	8.9	115v	SINGLE		245	24
URS-	2	2	60"	22*	20"	1/4	9.3	115v	SINGLE		325	38
URS-	3	3	84"	22"	20*	1/3	10	115v	SINGLE		445	51
URS-	4	4	108*	22*	20"	1/2	11	115v	SINGLE	-	550	65

Omni • 9300 Hall Rd. • Downey, CA 90241 • (562) 861-6430 • FAX (562) 622-5680